

3M[™] Link Connectors

Time-saving, field-installable T-branching and splicing solutions for signal, power and network applications

3M[™] Link Connectors

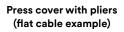
3M[™] Link Connectors offer a simple, single-action IDC termination method for T-branching, splicing off trunk lines and creating wire junctions for signal and power networks.

- Enables branched networks and splicing into an existing trunk line
- Provides a simple and efficient method to create a junction and extend a trunk line
- Allows installation of additional small devices connecting into an existing trunk line without adding separate signal and power lines direct from a terminal block or control unit
- Available in a variety of configurations to meet many different application requirements
- Supports wires 22 to 16 AWG

Insulation Displacement Contact technology

All 3M Link Connectors feature Insulation Displacement Contact (IDC) termination technology. Invented by 3M in 1961, the IDC method allows technicians to terminate multiple wires simultaneously without wire stripping for fast, reliable installation and maintenance in the field.







T branching off a trunk line (round cable examples)

Three ways to optimize your network

3M[™] Link Connectors are available in standard detachable, one-piece (including the splash-proof IP54 option), and 3M[™] Branch Mini-Clamp versions. Various 3M Link series connectors support round or flat cable, including a few options for discrete wire.



3M[™] Link Connector 381 and 382 Series (Detachable 2-piece type)

A detachable, versatile solution for wire-to-wire network connections. It allows single-action IDC termination for T-branching and splicing of sensor and field networks. Hermaphroditic connector mates with itself and with the 3M[™] Link Connector 382 Series boardmount connector.



3M[™] One Piece Branch Link Connector 387 Series


This smaller, compact connector allows for field T-branching from the main trunk line to branch wires and components, helping to eliminate separate wiring back to the terminal block or control unit. A version for tap connections is also available.



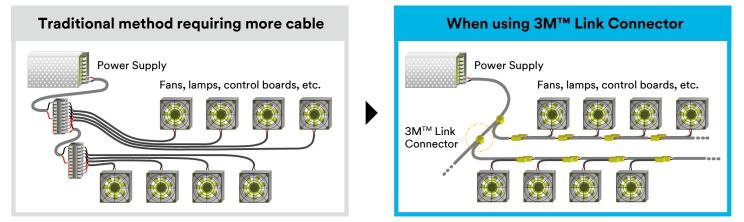
3M[™] Branch Mini-Clamp Link Connector 38A Series

This connector works with 3M[™] Mini-Clamp Connectors for branching from main bus lines to sensors or other components. The connector provides a detachable method from the T-branch connection providing additional flexibility, helping simplify designs and reduce wiring.

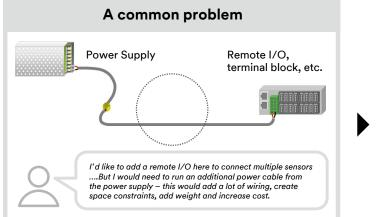
Flexible relay, branching and splicing for optimized network layouts

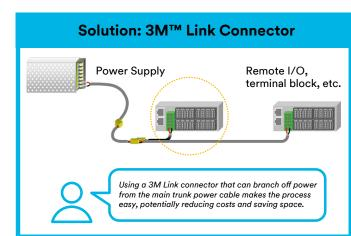


Provides an option to eliminate the power distribution unit/terminal block and allows for branching directly to individual components from the power supply trunk line.



When additional equipment needs to be installed, branch wiring can be done from any position on the nearby installed cable without cutting the wire.





Wiremount connector wiring procedure

3M[™] Link Connector Series 381 for cable end processing (detachable)

latch

Place the wires in the cover

- 1) Check the pin numbers in the cover groove and the cable orientation.
- 2) Place the end of the cable against the insulating cap at the end of the cover.

3)

Latch fixing hole

- 3) Fold the cover in half so that it encloses the wires.
- 4) Insert the tip of the latch into the latch fixing hole and secure it in place.

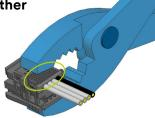
2 Temporarily attach to the body

Align the four latches on the body with the four grooves on the cover, and press together until the latches lock into position.



3 Press the connector together

Place a tool (such as pliers) on the jagged sections on the top of the cover and the back of the body, and press the cover onto the body.



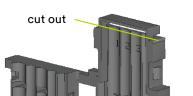
4 Check

Check that all four latches are engaged and the installation is complete.



3M[™] Link Connector Series 381 for T-branching (detachable)

1 Cut off base of the insulating cap at the tip of the cover with pliers.



2 Check the pin number in the cover groove and the cable orientation, then set the cable in place.



3 Perform the same steps for assembly of the T-branch connector as the cable end processing steps above.



3M[™] One Piece Branch Link Connector 387 Series

 After inserting the main cable into the main cover, temporarily attach the center body piece to the main cover.



2 After placing the branch cable into the branch cover, attach it to the center body piece, aligning the side latches.




3 Use a pliers or the 3M one-piece assembly tool to press the connector pieces together. Check that the latches are engaged to verify the assembly is complete.



3M[™] Link Connector 381 Series

Wiremount, two-piece branch type, hermaphroditic connector,

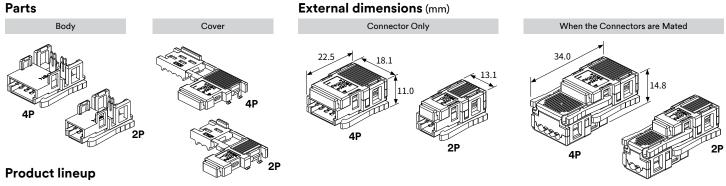
- 2 position or 4 positions: 3810x-x0xx-x00 FL
- No special tools are required; see page 4 for details .
- Compatible with wire size 22-16 AWG round cable and 20-16 AWG 2.54 mm pitch flat cable
- The same connectors can be used to connect either a T-branch off a trunk line or relay type connection, simplifying inventory requirements for multiple applications
- For mass production, contact your 3M sales representative for special tool options
- Compatible with the 3M[™] Link Connector 382 Series boardmount



connection

connection

| | Applicable connectors | Connector | 3M [™] Link Connector 381 Series 3810x-x0xx-x00 FL 3M [™] Link Connector 382 Series 3820x-x2S3-000 FL |
|--|--------------------------|-----------------------------|--|
| | connectors | Cable | According to the compatible wire table |
| | | Project | Specifications |
| | la ana | Voltage | AC/DC 160V or less |
| | Item | Temperature | Maximum 5.0A |
| | | Operating temperature range | -20-70° C |



| und cable compatible products | 5 | | | | | | |
|------------------------------------|-----------|-------------|---------|---------------------------------------|---------------------------------|------------|------------|
| 3M [™] Link Connector 381 | | | Conc | luctor Size | Wire Shape | Connec | tor Color |
| Series Part Number | Positions | Cable Type | AWG No. | Nominal Cross- Sectional Area (mm) | Finished Outer Diameter (mm) | Body Color | Cover Colo |
| 38102-F020-H00 FL | 2 | Round cable | 20 | 0.50 | 1.8-2.1 | Gray | Yellow |
| 38102-W022-W00 FL | 2 | Round cable | 22 | 0.30 | 1.4-1.7 | White | Pink |
| 38104-E016-L00 FL | 4 | Round cable | 16 | 1.25 | 2.1-2.4 | Red | Orange |
| 38104-E018-E00 FL | 4 | Round cable | 18 | 0.75 | 2.1-2.4 | Black | Orange |
| 38104-F018-F00 FL | 4 | Round cable | 18 | 0.75 | 1.8-2.1 | Black | Yellow |
| 38104-E020-G00 FL | 4 | Round cable | 20 | 0.50 | 2.1-2.4 | Gray | Orange |
| 38104-F020-H00 FL | 4 | Round cable | 20 | 0.50 | 1.8-2.1 | Gray | Yellow |
| 38104-F022-N00 FL | 4 | Round cable | 22 | 0.30 | 1.8-2.1 | White | Yellow |
| 38104-W022-W00 FL | 4 | Round cable | 22 | 0.30 | 1.4-1.8 | White | Pink |
| 38104-H022-K00 FL | 4 | Round cable | 22 | 0.30 | 1.1-1.4 | White | White |



| Flat cable compatible products | | | | | | | |
|------------------------------------|----------|------------|---------|---------------------------------------|---------------------------------|------------|-------------|
| 3M [™] Link Connector 381 | | | Condu | ictor Size | Wire Shape | Connect | or Color |
| Series Part Number | Postions | Cable Type | AWG No. | Nominal Cross- Sectional Area (mm) | Finished Outer Diameter (mm) | Body Color | Cover Color |
| 38102-0016-200 FL | 2 | Flat Cable | 16 | 1.25 | 2.54-2.54 | Red | Black |
| 38102-0018-000 FL | 2 | Flat Cable | 18 | 0.75 | 2.54-2.54 | Black | Black |
| 38104-0016-200 FL | 4 | Flat Cable | 16 | 1.25 | 2.54-2.54 | Red | Black |
| 38104-0018-000 FL | 4 | Flat Cable | 18 | 0.75 | 2.54-2.54 | Black | Black |
| 38104-0020-100 FL | 4 | Flat Cable | 20 | 0.50 | 2.54-2.54 | Gray | Black |











38104-0016-200 FL

38104-0018-000 FL

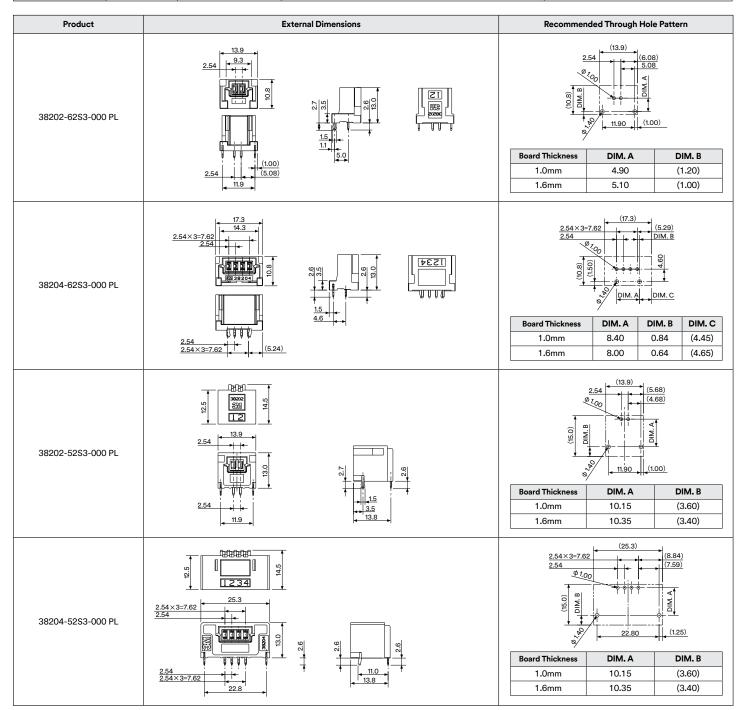
38104-0020-100 FL

3M[™] Link Connector 382 Series

Boardmount connector, 2 or 4 positions: (The x in the model number indicates the number of positions (2 or 4) 3820x-62S3-000 PL: Straight type 3820x-52S3-000 PL: Right angle type

- Boardmount connector for input/output devices that enables easy system installation
- Compact design saves space
- Board fixing pins allow temporary fixing to the board during soldering
- Accepts latch mechanism of 3M[™] Link Connector 381 Series latching provides a secure connection

| Compatible with | Cable | 3M [™] Link Connector 38 | M [™] Link Connector 3810x-x0xx-x00 FL | | | | | |
|-----------------|-----------------------------------|-----------------------------------|---|-----------------------------|--|--|--|--|
| Item | Project | Voltage | Current | Operation Temperature Range | | | | |
| item | Specification AC/DC 160V or below | Maximum 5.0A | -20 to 70°C | | | | | |






3M[™] Branch Mini-Clamp Link Connector 38A Series

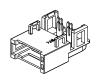
Wiremount connector branch type 4 positions: 38A04-x0xx-x00 FL

- No special tools are required; simply place the wires in the cover and press the • cover into the body with pliers
- Enables branching from main bus line using the versatile 3 or 4 position • 3M[™] Mini-Clamp Connector Plug
- Compatible with main bus trunk line wire sizes 20-18 AWG for round cable and 20-16 AWG for 2.54mm pitch flat cables
- 3M Mini-Clamp plug can support branching with wires as small as 30 AWG

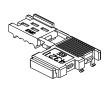


| Compatible With | Connector | 3M [™] Mini-Clamp III Wiremount Plug 37A Series 3M [™] Mini-Clamp Wiremount Plug 371 Series |
|-----------------|-----------------------------|---|
| | Cable | According to the compatible wire table |
| | Project | Specifications |
| Item | Voltage | AC/DC 32V or less |
| Item | Amperage | Maximum 3.0A |
| | Operating temperature range | -20 to 85°C (1A current) / -20 to 75°C (2A current) / -20 to 60°C (3A current) *No condensation or water droplets |

Parts

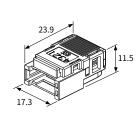


Body

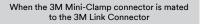


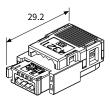
Cover

External Dimensions (mm)



Connector only





Product lineup

| Round cable | compatible | products |
|-------------|------------|----------|
| | | |

| Round cable compatible products | | | | | | | |
|-------------------------------------|---------------------------|-------------|---------|---------------------------------------|---------------------------------|------------|-------------|
| 3M™ Branch Mini-Clamp Link | | | Condu | ctor Size | Wire Shape | Connect | or Color |
| Connector 38A Series Part Number | Positions | Cable Type | AWG No. | Nominal Cross- Sectional Area (mm) | Finished Outer Diameter (mm) | Body Color | Cover Color |
| 38A04-E018-E00 FL | 4 | Round Cable | 18 | 0.75 | 2.1-2.4 | Black | Orange |
| 38A04-F018-F00 FL | 4 | Round Cable | 18 | 0.75 | 1.8-2.1 | Black | Yellow |
| 38A04-E020-G00 FL | 4 | Round Cable | 20 | 0.50 | 2.1-2.4 | Gray | Orange |
| 38A04-F020-H00 FL | 4-F020-H00 FL 4 Round Cat | | 20 | 0.50 | 1.8-2.1 | Gray | Yellow |



38A04-E018-E00 FL



38A04-F018-F00 FL



38A04-E020-G00 FL



38A04-F020-H00 FL

| Flat cable compatible products | | | | | | | | |
|-------------------------------------|-----------|------------|---------|---------------------------------------|---------------------------------|------------|-------------|--|
| 3M™ Branch Mini-Clamp Link | | | Condu | ctor Size | Wire Shape | Connect | or Color | |
| Connector 38A Series Part Number | Positions | Cable Type | AWG No. | Nominal Cross- Sectional Area (mm) | Finished Outer Diameter (mm) | Body Color | Cover Color | |
| 38A04-0016-200 FL | 4 | Flat Cable | 16 | 1.25 | 2.54 | Red | Black | |
| 38A04-0018-000 FL | 4 | Flat Cable | 18 | 0.75 | 2.54 | Black | Black | |
| 38A04-0020-100 FL | 4 | Flat Cable | 20 | 0.50 | 2.54 | Red | Black | |





38A04-0016-200 FL 38A04-0018-000 FL

38A04-0020-100 FL

3M[™] One Piece Branch Link Connector 387 Series

Wiremount one piece branching type connector, 4 positions: 38704-xxxx0

- No special tools are required; see page 4 for details
- Compatible with wire size 22-16 AWG round cable and 2.54 mm pitch flat cables used in various signal applications.
- Smaller size compared with two-piece branch connectors.

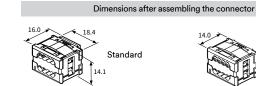
| Co | Compatible With | Cable | 2.54 mm pitch flat cable AWG#16 (1.25 mm2) to AWG#20 (0.5 mm2) Insulation outer diameter 2.54 mm *Please contact a 3M representative for details | | | | | | | |
|----|-----------------|---------------|---|--------------|-----------------------------|--|--|--|--|--|
| | l ta m | Project | Voltage | Current | Operation temperature Range | | | | | |
| | Item | Specification | AC/DC 32V or below | Maximum 7.0A | -20 to 75°C | | | | | |

Parts









External Dimensions (mm)



| | | | Compatible Wires | | | | | | | | | | | |
|-----------------------------------|--------------|-----------|------------------|------------|--|------------|--|-------------------------------|----------------------------------|--------------------------------|------------------------------|---|---------------|----|
| 3M [™] One Piece | or Positions | | | | | Cable | | ain Line Side nductor Size | | nch Line Side Inductor Size | Wire Shape Finished Outer | c | Connector Col | or |
| Link Connector 387 Part Number | | Туре | Туре | AWG No. | Nominal Cross- Sectional Area (mm) | AWG No. | Nominal Cross- Sectional Area (mm) | Diameter and Pitch (mm) | Main line Side Cover Color | Body Color | Branch Line Cover Color | | | |
| 38704-FF660 | 4 | Branching | Flat Cable | 16 | 1.25 | 16 | 1.25 | 2.5-2.54 | Black | Red | Gray | | | |
| 38704-FF600 | 4 | Branching | Flat Cable | 16 | 1.25 | 20 | 0.50 | 2.5-2.54 | Black | Blue | White | | | |
| 38704-FF880 | 4 | Branching | Flat Cable | 18 | 0.75 | 18 | 0.75 | 2.5-2.54 | Black | Black | Gray | | | |
| 38704-FF000 | 4 | Branching | Flat Cable | 20 | 0.50 | 20 | 0.50 | 2.5-2.54 | Blue | Gray | White | | | |
| 38704-GF660 | 4 | Relaying | Flat Cable | 16 | 1.25 | 16 | 1.25 | 2.5-2.54 | Black | Red | Gray | | | |
| 38704-GF880 | 4 | Relaying | Flat Cable | 18 | 0.75 | 18 | 0.75 | 2.5-2.54 | Black | Black | Gray | | | |
| 38704-GF000 | 4 | Relaying | Flat Cable | 20 | 0.50 | 20 | 0.50 | 2.5-2.54 | Blue | Gray | White | | | |
| 38704-GC630 | 4 | Branching | Discrete | 16 | 1.25 | 23 | 0.30 | 2.5-2.54 | Black | Blue | White | | | |















38704-FF660

38704-FF600 38704-FF880

38704-FF000

38704-GF660







IP54

3M[™] Splash-proof One Piece Branch Link 387 Series

Wiremount, one-piece branch type, 4-position, splash-proof (IP54): 38704-PA-C

- The butyl rubber sheet inside the connector and the grease-filled cable cap provide insulation protection without compromising space
- Cable caps (38700-C01) are also available for relay applications
- When pressing the cover into the body, be sure to use the dedicated tool 3M[™] IDC Assemby Hand Tool 38900-10

| | Compatible With | Cable | According to the compa | ording to the compatible wire table. | | | | | | |
|--|-----------------|---------------|------------------------|---|-----------------------------|--|--|--|--|--|
| | ltom | Project | Voltage | Current | Operation Temperature Range | | | | | |
| | Item | Specification | AC/DC 32V or below | Maximum 7.0A, but maximum 5.0A when using AWG23 cable | -25 to 55°C | | | | | |

| | | | Compatible Wires | | | | | | | | |
|--|------------------------|-----------|------------------|------------------|--|---|--|---------------------------------|----------------------------------|----------------|----------------------------|
| 3M [™] Water- | 3M [™] Water- | | Cable | Conductor Size C | | Branch Line Side Conductor Size Wire Shape | | Wire Shape | Connector Color | | |
| Resistant Boot 378 Series Part Number | Positions | Туре | Туре | AWG No. | Nominal Cross- Sectional Area (mm) | AWG No. | Nominal Cross- Sectional Area (mm) | Finished Outer Diameter (mm) | Main Line Side Cover Color | Body Branch Li | Branch Line Cover Color |
| 38704-FF660-PA-C | 4 | Branching | Flat Cable | 16 | 1.25 | 16 | 1.25 | 2.5-2.54 | Black | Red | Gray |
| 38704-FF880-PA-C | 4 | Branching | Flat Cable | 18 | 0.75 | 18 | 0.75 | 2.5-2.54 | Black | Black | Gray |
| 38704-FF000-PA-C | 4 | Branching | Flat Cable | 20 | 0.50 | 20 | 0.50 | 2.5-2.54 | Blue | Gray | White |
| 38704-FF600-PA-C | 4 | Relaying | Flat Cable | 16 | 1.25 | 20 | 0.50 | 2.5-2.54 | Black | Blue | White |
| 38704-FC630-PA | 4 | Branching | Discrete | 16 | 1.25 | 23 | 0.30 | 2.5-2.54 | Black | Blue | White |

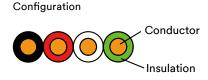


Cable Product Line-up

3M[™] Link Connector Compatible Flat Cable: 79100-075-4F1

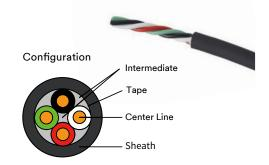
- Compatible with 3M Link 381, 38A and 387 Series connectors see connector compatibility tables for details
- 2.54 mm pitch flat cable
- Individual conductor size area: 0.75mm2×4
- Uses heat-resistant vinyl compound





3M™ CC-Link/Local Type round cable: 79100-075-4ZLT

- CC-Link/Local Type (LT) compatible product
- Round cable supports flex movement
- Inside conductor size area: 0.75mm2 x 4
- Outer sheath material made from a vinyl compound with excellent oil and heat resistance



Tools

3M[™] One-piece Branch Type IDC Assembly Hand Tool: 38900-10

- Designed specifically for 3M Link Connector 387 Series connectors
- Ratchet mechanism provides reliable IDC assembly
- Required for assembly of the one-piece branch splash-proof type connector (38704-PA)

3M[™] Mini-Clamp IDC Assembly Hand Tool: 37900-10

- Designed specifically for 3M Mini-Clamp IDC Connectors
- Delivers ideal clamping force for 3M IDC connector assembly
- Ergonomical handles help reduce fatigue



Safety Data Sheet: Consult Safety Data Sheet before use.

Regulatory: For regulatory information about this product, contact your 3M representative.

Technical Information: The technical information, recommendations and other statements contained in this document are based upon tests or experience that 3M believes are reliable, but the accuracy or completeness of such information is not guaranteed.

Product Use: Many factors beyond 3M's control and uniquely within user's knowledge and control can affect the use and performance of a 3M product in a particular application. Given the variety of factors that can affect the use and performance of a 3M product, user is solely responsible for evaluating the 3M product and determining whether it is fit for a particular purpose and suitable for user's method of application.

Warranty, Limited Remedy, and Disclaimer: Unless a different warranty is specifically stated on the applicable 3M product packaging or product literature, 3M warrants that each 3M product meets the applicable 3M product specifications on the Certificate of Analysis, which is established when the product is manufactured and deemed commercially available and is provided at the time 3M ships the product. 3M MAKES NO OTHER WARRANTIES OR CONDITIONS, EXPRESS OR IMPLIED, INCLUDING, BUT NOT LIMITED TO, ANY IMPLIED WARRANTY OR CONDITION OF MERCHANTABILITY OR FITNESS FOR A PARTICULAR PURPOSE OR ANY IMPLIED WARRANTY OR CONDITION ARISING OUT OF A COURSE OF DEALING, CUSTOM, OR USAGE OF TRADE. If a 3M product does not conform to this warranty, then the sole and exclusive remedy is, at 3M's option, replacement or repair of the 3M product or refund of the purchase price.

Limitation of Liability: Except where prohibited by law, 3M will not be liable for any loss or damage arising from the 3M product, whether direct, indirect, special, incidental, or consequential, regardless of the legal or equitable theory asserted, including, but not limited to, warranty, contract, negligence, or strict liability. Disclaimer: For industrial use only. Not intended, labeled or packaged for consumer sale or use.



Electronics Materials Solutions Division 3M Center | 223-3S-32 St Paul, MN 55144 | United States

1-800-251-8634 - phone www.3M.com/factoryautomation 3M is a trademark of 3M Company. Please recycle. © 3M 2025. All rights reserved. 60-5005-0484-4